

The Disclaimer

This presentation may include certain "forward-looking statements" within the meaning of applicable Canadian securities legislation. All statements, other than statements of historical fact, included herein, including, without limitation, statements regarding future plans and objectives of the Company, projected capital and operating expenses, permitting approvals, timetable to permitting and production and the prospective mineralization of the properties, are forward-looking statements that involve various risks, assumptions, estimates and uncertainties. Generally, forward looking information can be identified by the use of forward-looking terminology such as "plans", "expects" or "does not expect", "is expected", "budget", "scheduled", "estimates", "forecasts", "intends", "anticipates" or "does not anticipate", or "believes", or variations of such words and phrases or state that certain actions, events or results "may", "could", "would", "might" or "will be taken", "occur" or "be achieved". There can be no assurance that such statements will prove to be accurate, and actual results and future events could differ materially from those anticipated in such statements. All sources are from the Company unless otherwise noted. Forward-looking information is subject to known and unknown risks, including but not limited to: general business, economic, competitive, geopolitical and social uncertainties; the actual results of current exploration activities; acquisition risks, and other risks of the mining industry. Although the Company has attempted to identify important factors that could cause actual results to differ materially from those contained in forward-looking information, there may be other factors that cause results not to be as anticipated, estimated or intended. These statements reflect the current internal projections, expectations or beliefs of Silver Elephant. ("the "Company" or "Silver Elephant") and are based on information currently available to the Company. The Company does not undertake to update

The technical content of the Company's presentation was reviewed and approved by Bill Pincus P.Geo., who is a independent Qualified Person within the meaning of National Instrument 43-101.

Cautionary Note to U.S. Investors Concerning Estimates of Measured, Indicated or Inferred Resources – The information presented uses the terms "measured", "indicated" and "inferred" mineral resources. United States investors are advised that while such terms are recognized and required by Canadian regulations, the United States Securities and Exchange Commission does not recognize these terms. "Inferred mineral resources" have a great amount of uncertainty as to their existence, and as to their economic and legal feasibility. It cannot be assumed that all or any part of an inferred mineral resource will ever be upgraded to a higher category. Under Canadian rules, estimates of inferred mineral resources may not form the basis of feasibility or other economic studies. United States investors are cautioned not to assume that all or any part of measured mineral resources will ever be converted into mineral reserves. United States investors are also cautioned not to assume that all or any part of an inferred mineral resource exists, or is economically or legally mineable.

March 15, 2024







Founded in 2009

Silver Miner With Growing Production (Pulacayo-Paca) in Bolivia

107M oz Ag, 1.4B lbs Zn, 0.7B lbs Pb Indicated (209M oz AgEq)

13M oz Ag, 123M lbs Zn, 62M lbs Pb Inferred (22M oz AgEq)

Share Structure: 32.1M outstanding, 41.6M fully diluted

Share Price: \$0.27 (52 week range \$0.55 - \$0.22)

Silver Elephant Highlight





Pulacayo-Paca location

Surrounded by major producers and deposits valued at over \$1billion. In Potosi, Bolivia with access to water, power, and rail In production, off take to Andean Precious Metals

Between 500 to 1,000 tonnes per day oxide extraction since October 2023, materials trucked 150km to Andean's plant Total contract 800,000 tonnes (239g/t, 5.9 million oz), Silver Elephant nets US\$5M, with all expenses reimbursed by Andean Sulphide mining (14.9 million oz, 1.8mt@256g/t + 2.44%Pb+Zn) at Paca is next step after oxide layer removal

Pulacayo-Paca size

107M oz Ag, 1.4B lbs Zn, 0.7B lbs Pb with over 96,000-meter drilling since late 1990's

Silver Elephant peer comp

Value play: large (100+ million oz) silver resource, low enterprise value per oz of in-situ silver resource

El Triunfo Acquired in 2020, first hole drilled 49m 0.42 g/t Au, 35g/t Ag, 1.2% Zn, 0.8% Pb near surface, 3km strike

Experienced management

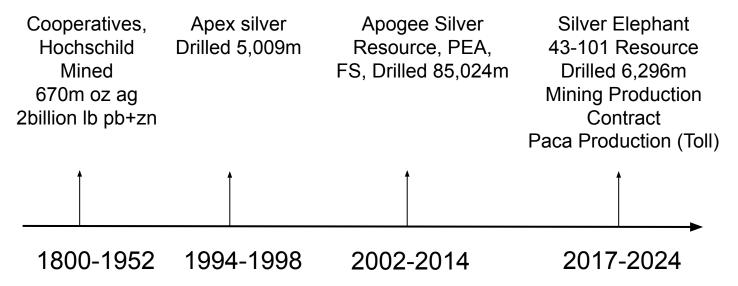
Combined 150+ years of experience in operation, exploration, environmental permitting, and mine finance. Early entrant to Bolivia since 2005

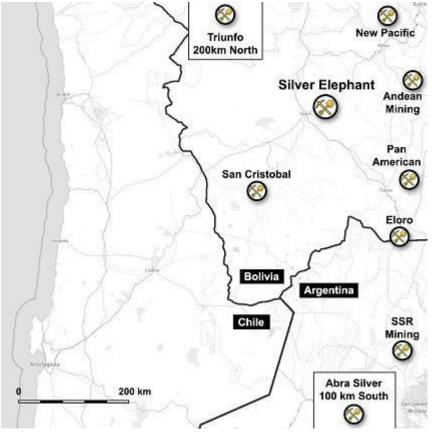
Pulacayo Project

TM Toronto Stock Exchange



- Pro-mining community and water, power and rail access
- Surrounded by major deposits, producers, over \$1billion in valuation
- Bolivia is 6th largest silver producer, stable, under explored
- Elephant team in Bolivia since 2005, can navigate Bolivia





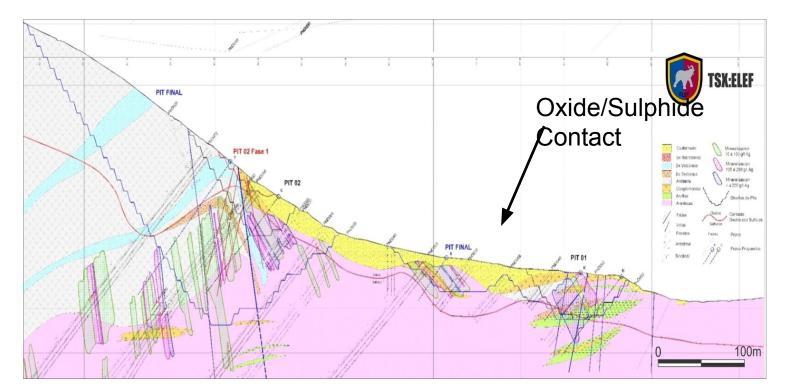
Bolivia produced 40 million oz silver in 2020, #6 in the world

Paca Conceptual Pit





	Zone	Category	Tonnes	Ag g/t	Ag Moz	Pb+Zn
Phase 1	se 1 Oxide (In-pit)	Indicated	800,000	231	5.9	
Pilase i		Inferred	235,000	159	1.2	
Phase 2	Sulfide (In-pit)	Indicated	1,810,000	256	14.9	2.44%
Pilase 2		Inferred	190,000	338	3.1	1.59%



Payment from Andean Precious Metals

- (i) US\$1,200,000 on signing (paid Sep 2023)
- (ii) US\$1,800,000 by April 30, 2024
- (iii) US\$1,500,000 by January 31, 2025
- (iv) US\$500,000 by January 31, 2026
- (v) US\$1,000,000 if silver averages \$28+ over 260 days
- (vi) US\$1,000,000 if silver averages \$32+ over 150 days


Andean to reimburse operating expenses to purchase up to 800,000 tonnes Paca oxide till Jan 2029

Mineral resources are not reserves do not demonstrate economic viability Mercator Technical Services refer to news release dated October 13, 2020

Paca Dome (7km N. of Tajo Vein)



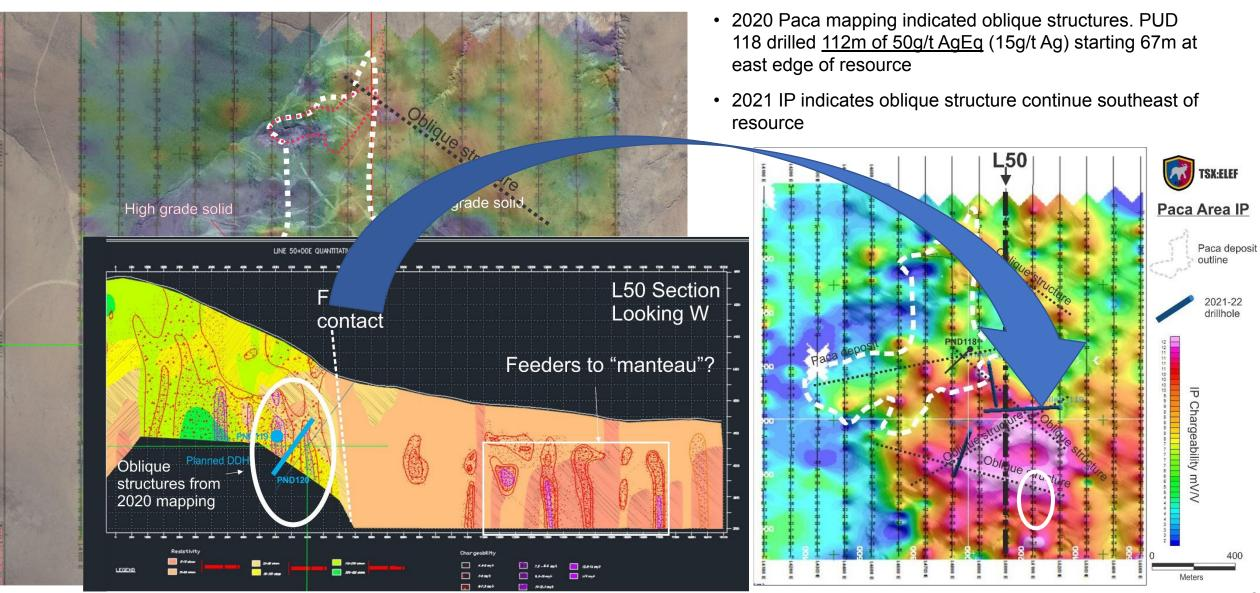




2023 Paca C	Oxide Delivered (t)	Grade
(g/t)		
October		
4,502	244.9	
November		
7,269	156.5	
December		
19,704	144.9	
Total		
30,844	162.2	



Paca Exploration



Pulacayo Resource (107M oz Ag)






	Category	k Tonnes	Ag g/t	Zn %	Pb %	Ag Moz	Zn Mlbs	Pb Mlbs	AgEq Moz	AgEq g/t
Pulacayo _	Indicated	48,040	69	1.3	0.7	107	1,385	690	209	135
& Paca	Inferred	5,065	80	1.1	0.6	13	123	62	22	135

Cut -off	Paca	Category	k Tonnes	Ag g/t	Zn %	Pb %	Ag Moz	Zn Mlbs	Pb Mlbs	AgEq Moz	AgEq g/t	% Ag
50	Oxide	Indicated	1,095	185			6.5					400/
Ag g/t	In-Pit	Inferred	345	131			1.5					19%
30	Sulfide	Indicated	20,595	46	1.07	0.67	30.5	486	304	70.2	106	040/
AgEq g/t	In-Pit	Inferred	3,050	46	0.76	0.65	4.5	51	44	9.2	94	81%
Total		Indicated	21,690				37	486	304	70.2		86%
Total	•	Inferred	3,395				6	51	44	9.2		14%

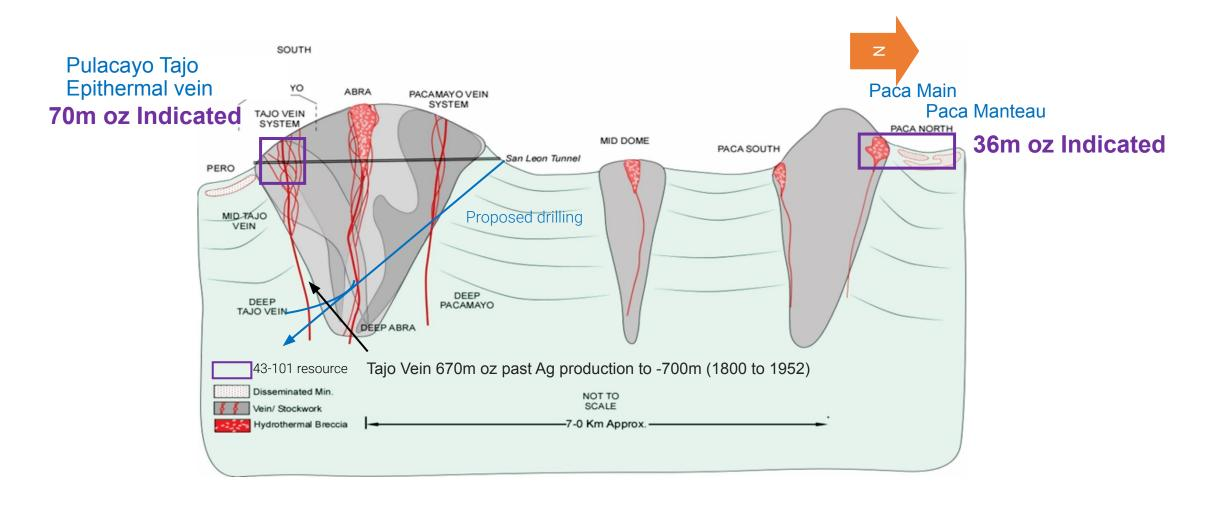
Cut –off0	Pulacayo	Category	k Tonnes	Ag g/t	Zn %Pb %	Ag Moz	Zn Mlb	Pb Mlb	AgEq Moz	AgEq g/t	% Ag	
50	Oxide	Indicated	1,090	125		4.4					6%	
Ag g/t	In-Pit	Inferred	25	60		0						
30	Sulfide	Indicated	24,600	76	1.63 0.7	60.1	884	380	123.4	156	80%	
AgEq g/t	In-Pit	Inferred	745	82	1.79 0.61	2	29	10	3.9	164	00 /0	
100 AgEq g/t	Sulfide	Indicated	660	268	1.35 0.44	5.7	20	6	6.5	307	14%	
10071924 9/1	Out-of-Pit	Inferred	900	179	2.14 0.42	5.2	42	8	7.4	257	1170	
Total:		Indicated	26,350			70.2	904	386	133.4		91%	
		Inferred	1,670			7.2	72	18	11.4		9%	

AgEq = (Ag g/t*89.2%) + ((Pb%*(\$0.95/lb/14.583oz/lb/\$17/oz.Ag)*(10,000*91.9%)) + ((Zn%*(\$1.16/lb/14.583 oz/lb/\$17/oz.Ag)*(10,000*82.9%))

Pulacayo resource effective date of October 13, 2021 completed by Mercator Technical Services refer to <u>news release</u> dated October 13, 2020.



Potential for Mutiple Tajo-vein-Like Discoveries

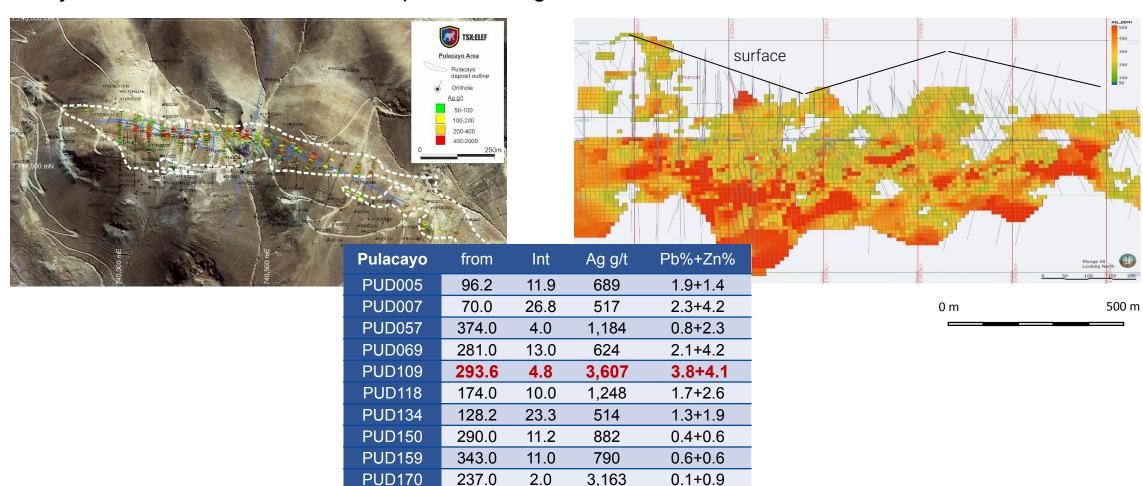


Pulacayo Tajo Vein System (TVS)





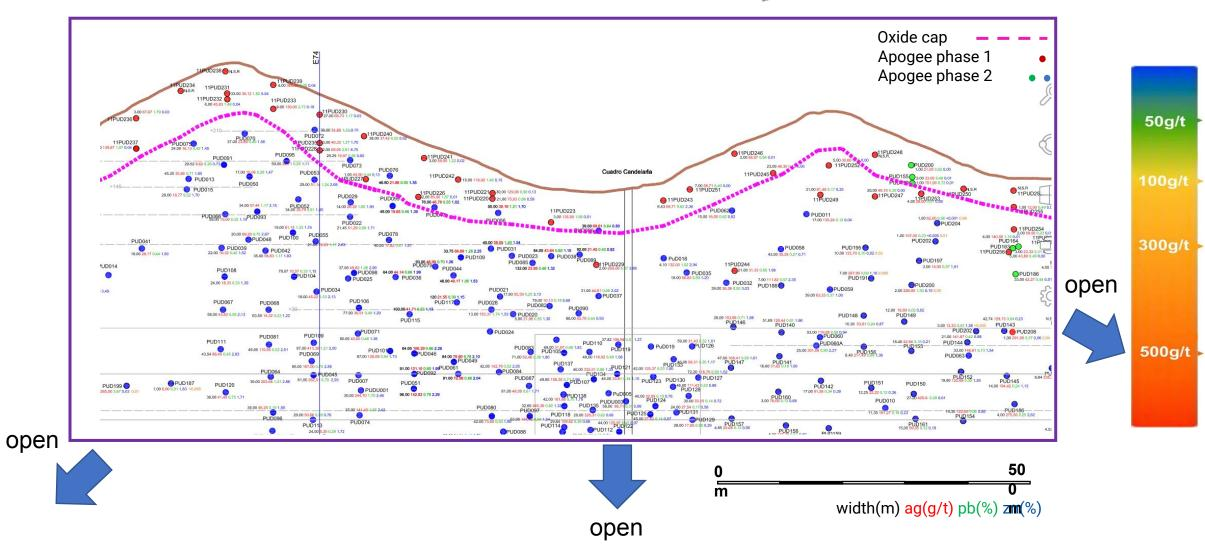
- 70million oz Indicated (69g/t Ag, 1.3% Zn, 0.7% Pb, 135g/t AgEq)
- 43million oz Indicated grading 249 g/t Ag, 383 g/t AgEq (5.3Mt), potential early payback.
- 73,296m drilled along 1km strike and 400m depth, 30% of Tajo vein
- Tajo vein is 3km strike and 1km depth according to mine records



Pulacayo Section





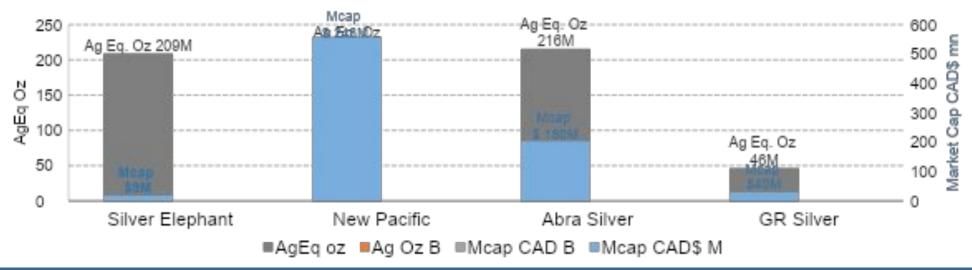


Exceptional Value





Indicated Ag (M oz) vs Market Cap (CAD\$ M)



			k Tonnes	Ag g/t	Au g/t	Zn %	Pb %	Ag M oz	Au k oz	AgEq Moz	AgEq g/t
Silver Elephant	Bolivia -	Indicated	48,040	69		1.3	0.7	107		209	135
(Elef.t)	Bolivia	Inferred	5,065	80		1.1	0.6	13		22	135
New Pacific	Dolivio	Indicated	54,260	116				202		202	116
(Nuag.t)	Bolivia -	Inferred	4,560	88				13		13	88
Abra Silver	Argonting	M&I	51,314	66	0.8			109	1,297	216	131
(Abra.v)	Argentina -	Inferred	2,216	30	0.5			2	37	5	72
GR Silver	Mexico -	Indicated	10,000	99		Varies		32	53	46	144
(Grsl.v)	IVIEXICO	Inferred	9,200	63		Varies		19	85	33	111

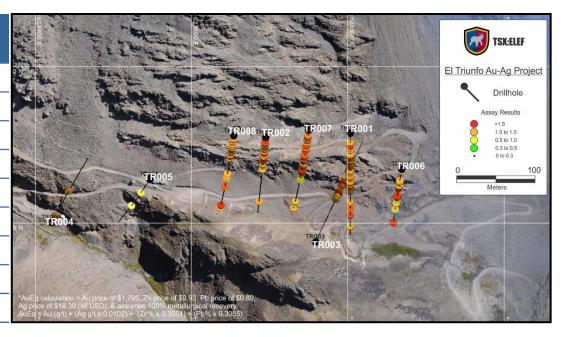
El Triunfo





- Acquired in 2020, first hole drilled 49m of 0.42 g/t Au, 35g/t Ag, 1.2% Zn, 0.8% Pb
- 1,500m drill program completed in 2022 with multiple wide poly-metallic intercepts

Hole ID	Fro m	То	Int(m)	Au (g/t)	Ag (g/t)	Zn %	Pb %	AuEq(g/t)
TR001	53.8	148.0	94.3	0.4	21.8	0.39	0.65	1.0
TR002	10.7	91.8	81.1	0.3	24.6	0.58	0.70	1.0
TR003	89.6	147.1	57.5	0.3	24.9	0.53	0.77	0.9
TR006	40.0	76.0	36.0	0.49	15.46	0.54	0.44	0.97
including	58.0	72.0	14.0	0.48	20.23	0.76	0.66	1.16
TR007	13.0	111.9	98.9	0.37	22.71	0.74	0.58	1.04
including	63.0	111.9	48.9	0.42	35.49	1.17	0.83	1.45
TR008	6.8	84.0	77.3	0.31	17.65	0.57	0.53	0.85
including	45.0	51.4	6.4	1.60	56.49	1.66	0.94	3.05



El Triunfo East Block Drills 25.7 meters of 1.1g/t AuEq in Bolivia, Triples Project Strike to 2km

January 12, 2023

El Triunfo Grab Samples Assayed Up to 294 g/t Silver

Aug 30, 2021

First El Triunfo drill hole intercepts 48.9m grading 1.45 g/t AuEq

Nov 25, 2020

Silver Elephant acquires El Triunfo

Jul 13, 2020

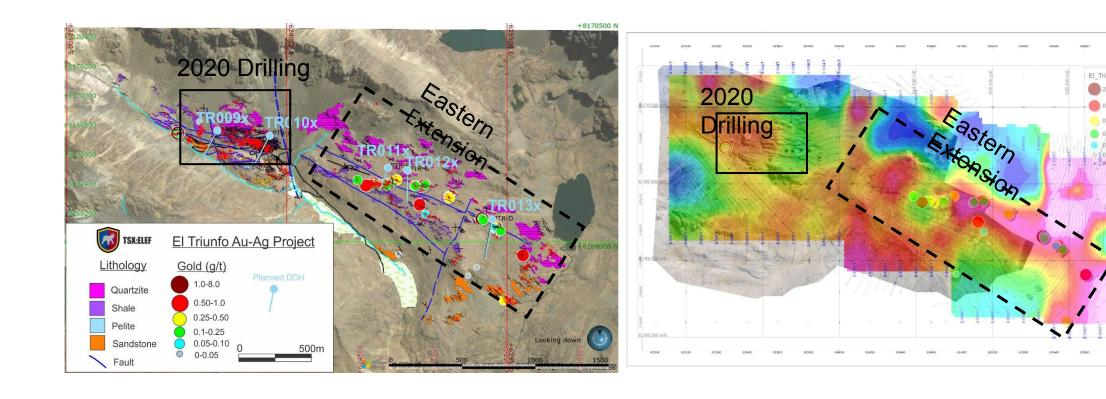
Gold equivalent calculation uses a gold price of \$1,795, a zinc price of \$0.93, a lead price of \$0.80, and a silver price of \$18.30 (all USD), and assumes a 100% metallurgical recovery. Gold equivalent values can be calculated using the following formula: $AuEq = Au g/t + (Ag g/t \times 0.0102) + (Zn \% \times 0.3551) + (Pb \% \times 0.3055)$, true widths range from 54% to 65% of reported core length.

TR001 to 003 are historic drilled by Solitario 2005 to 2007

Triunfo Drill



- Triunfo west (94m@1g/t AuEq) prior focus with low chargeability (Solitario 2008)
- Triunfo east discovery by IP in 2021, 3 holes in 2022 encountered 25m @1.1g/t AuEq
 and highgrade samples (4.3g/t Au, 294g/t Ag), extending mineralization by 2km



TSX:ELEF

Mega Thermal Coal (100% by Elef)

- Ulaan Ovoo is 120km by road to rail spur linking trans-Siberian railway. Single massive coal seam exposed to surface and highly sought-after quality of NCV 5000 kcal/kg, ash 5% and sulphur 0.3%. The Australia Newcastle thermal coal benchmark pricing currently quoted US\$130 per tonne (NCV 6,000 kcal/kg, ash 15% sulphur 0.75%)
- 18,757 tonnes of Ulaan Ovoo coal was exported to China via Erlian port from December 2022 to May 2023. The coal is then transported to China eastern seaports from Erlian by rail. The operation stopped in May 2023 due to falling thermal coal prices and scheduled equipment repair
- In January 2024, Ulaan Ovoo operation resumed with sales to local Mongolia users. 2024 domestic sales is expected between 30,000 to 60,000 tonnes. Mega Coal is preparing to resume coal export as coal market conditions improve









Photos of Ulaan Ovoo and Sukhbaatar rail siding

Management







John Lee, CFA, CEO

Specializes in M&A with 20 years experience in mining.
Mr. Lee raised over \$120million in capital markets for Silver Elephant and its spinouts. Lee graduated from Rice University with bachelor's degrees in Economics and in Engineering



Rob Van Drunen COO

30-year experience with Vale and Inco. Previously Mine Manager and Senior Project Manager of Thompson Operation. Experienced in optimizing mine operation, exploration, supply chain, and contract management. Mr. Van Drunen holds a Masters Certificate in Project Management from York University



Andrew Yau CFO

Mr. Yau, CPA, CGA, holds a bachelor of commerce and business administration degree from the University of British Columbia and has been in senior finance roles with publicly listed companies since 2006. Mr. Yau has diverse M&A and IFRS experience in the mining sector previously held senior financial positions with several Toronto Stock Exchange- and TSX Venture Exchange-listed companies



Joaquin Merino, P. Geo Advisor

30-year experience in the mining industry. President of Emerita Resources, formerly with Apogee Minerals Ltd, Placer Dome, and Hecla. From 2006 to 2010, Joaquin led Apogee's successful 85,000-metre drill campaign at Pulacayo. He is a QP as defined in NI 43-101

Board of Directors









Specializes in M&A with 20 years experience in mining.
Mr. Lee raised over \$120million in capital markets for Silver Elephant and its spinouts. Lee graduated from Rice University with bachelor's degrees in Economics and in Engineering



Greg Hall
Co-Founder & Director

Director of several public companies since 2003.
Currently Mr. Hall is President and Director of Water Street Assets, Director of CanX CBD Processing and a Member of the Institute of Corporate Directors. Mr. Hall is a graduate of the Rotman School of Management, University of Toronto, SME Enterprise Board Program, and a Member of the Institute of Corporate Directors



Douglas M. Flett, J.D. Director

Director of KWG Resource
Inc. since 2006 and presently
serves as Chairman of the
Board. He has also been a
Director of Tartisan Nickel
Corp. since 2006 and is a
member of the
Compensation and Audit
Committees for both
companies. Past President
and a Director of Fletcher
Nickel Inc. and a past
Director of Debut Diamonds
Inc.



Nigel Lees Director

30+ experience in merchant and investment banking in the U.K. and Canada. Served as a member of the Listing Committee of the Toronto Stock Exchange. Founder and past director of TVX Gold Inc., a significant North and South American gold producer, which merged with Kinross Gold in 2003. Served as a director of Yamana Gold Inc. for seventeen years







Silver Elephant: Undervalued Silver Junior Producer

Pulacayo-Paca Silver

Premier Silver Project (107M oz, 1.4B lbs Zn, 0.7B lbs Pb)

Mining Paca Oxide (5.9M oz) and Expanding to Sulphide

Excellent Brown-Field Exploration Potential

Pulacayo resource by Mercator Geological Partners October 2020.

100% Mongolia Coal

Open Pit, low Strip, \$50M Invested since 2011

Netted US\$500,000 from Coal Sales in 2023

39.8% Oracle Commodity with following:

2% NSR on Ag (\$30/oz), Ni (15/lb), V (\$12/lb), Royalty on Coal 18M sh (21%) Flyn.v, 25M sh (39%) Nevada Vanadium

NSR only payable when threshold prices in brackets are met visit flynickel.com, nevadavanadium.com, silverelef.com projects under nsr

